

AlgoRex / Synova[™] / Cerberus[™] FIT

FDM1101, FDM1101A

Manual call points



Conventional/SynoLINE300, Collective/SynoLINE600

- Manual call point FDM1101 for all fire detection systems with collective/SynoLINE600 signal processing
- Manual call point FDM1101A for all fire detection systems with conventional/SynoLINE300 signal processing
- Direct activation: type 'A' according to EN 54-11
- For surface and recessed mounting
- Either glass insert or resettable plastic insert
- Special FDM1101 housing designs available for the French market:
 - FDM1101-RG (F) with glass insert
 - FDM1101-RP (F) with plastic insert
- Two-wire installation for all cable types
- Optional connection terminal DBZ1190-AB (3-pin, 0.5...2.5 mm²) for connecting shielded cables



Features

- FDM1101-Rx with integrated alarm indicator (LED)
- Protected electronics

Eco-friendly

- Environmentally friendly processing
- Reusable materials
- Electronic parts and synthetic materials can be easily separated

Use

Use

- For the immediate manual activation of a fire alarm
- Suitable for indoor applications

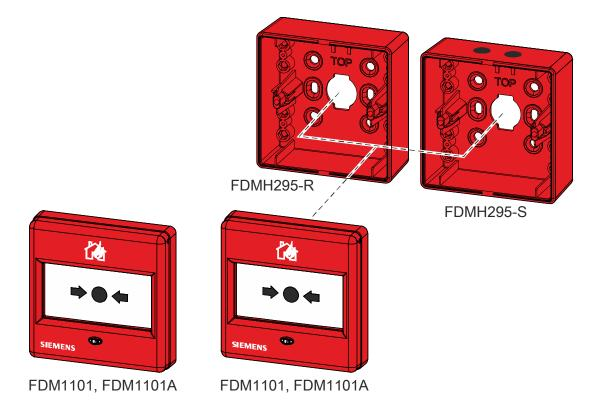
Types of mounting

The manual call points are suitable for surface mounting and recessed mounting in easily accessible locations.

Device / Accessory	Recessed mounting	Surface mounting
FDM1101-RG with glass insert FDM1101A-RG with glass insert	Х	Х
FDM1101-RP with resettable plastic insert FDM1101A-RP with resettable plastic insert		
FDMH295-R back box	-	Х
FDMH295-S back box with holes and grommets for cables \emptyset 5 mm		

X = device/accessory required for this type of mounting

- = not required for this type of mounting



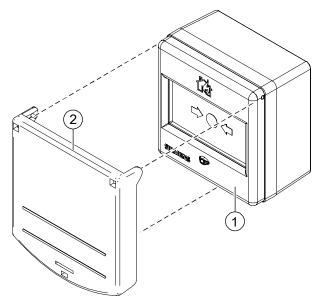
If you use back box FDMH295-R, a hole with $\emptyset \le 20$ mm must be drilled in the back box for the surface-mounted cable entry. Use metal cable gland M20 x 1.5 with metal counter nut M20 x 1.5 (accessories).

Function of the manual call points FDM1101-RG, FDM1101A-RG

- Direct alarm activation by pushing in the glass insert
- Manual call point reset by replacing the glass insert
- Protective cover FDMC295 (accessory) protects the manual call point against the glass being broken and the alarm activated accidentally.

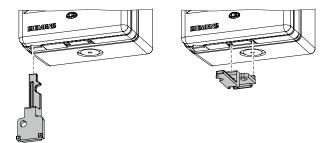
Function of the manual call points FDM1101-RP, FDM1101A-RP

- Direct alarm activation by pressing the plastic insert
- Manual call point reset with key FDMK295
- Protective cover FDMC295 (accessory) protects the manual call point against the alarm activated accidentally.



Installing the protective cover FDMC295

- 1 Manual call points FDM1101-Rx, FDM1101A-Rx
- 2 Protective cover FDMC295



Using key FDMK295 to reset the manual call points FDM1101-RP and FDM1101A-RP (left) and open the housing (right)

Type Overview					
Туре	Designation	Order no.	Weight [kg]		
Collective/SynoLINE600					
FDM1101-RG	Manual call point with glass element	S54371-F6-A1	0.100		
FDM1101-RP	Manual call point with resettable plastic insert	S54371-F6-A2	0.094		
FDM1101-RG (F)	Manual call point with glass insert for France	S54371-F6-A5	0.100		
FDM1101-RP (F)	Manual call point with plastic insert for France	S54371-F6-A6	0.094		
Conventional/SynoLINE300					
FDM1101A-RG	Manual call point with glass element	S54371-F6-A3	0.102		
FDM1101A-RP	Manual call point with resettable plastic insert	S54371-F6-A4	0.096		
Accessories					
FDMH295-R	Back box	A5Q00013437	0.061		
FDMH295-S	Back box with holes and grommets	A5Q00013438	0.061		
-	M20 x 1.5 metal cable gland	A5Q00004478	0.036		
-	M20 x 1.5 metal counter nut	A5Q00004479	0.006		
DBZ1190-AB	0.52.5 mm ² , 3-pin connection terminal	BPZ:4942340001	0.001		
FDMC295	Protective cover	A5Q00013440	0.036		
FDMG295	Glass insert 'Neutral'	A5Q00013442	0.012		
FDMP295	Plastic insert 'Neutral'	A5Q00013445	0.008		
Replacement mate	erial				
FDMK295	Кеу	A5Q00013448	0.001		
FDMG295-F	Glass insert France	A5Q00013443	0.012		
FDMP295-F	Plastic insert France	A5Q00013446	0.008		

Product documentation

Document ID	Title
A6V10201150	Technical manual Manual call point collective FDM1101-Rx
A6V10201152	Technical manual Manual call point conventional FDM1101A-Rx
008331	List of compatibility (for 'Sinteso™' product line)
A6V10229261	List of compatibility (for 'Cerberus™ PRO' product line)
A6V10393192	List of compatibility (for 'Cerberus™ FIT' product line)

Related documents such as environmental declarations, CE declarations, etc., can be downloaded at the following Internet address: http://siemens.com/bt/download

Notes

Disposal



The device is considered an electronic device for disposal in accordance with the European Guidelines and may not be disposed of as domestic garbage.

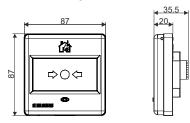
- Dispose of the device through channels provided for this purpose.
- Comply with all local and currently applicable laws and regulations.

Technical data

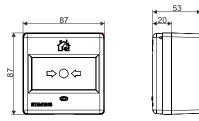
	FDM1101	FDM1101A
Operating voltage	DC 1628 V	Max. AC 28 V or DC 28 V
Max. current, permanent	60 mA	100 mA
Max. current, pulsating	100 mA	Max. 1 A
Operating temperature	-25+70 °C	-25+70 °C
Storage temperature	-30+75 °C	-30…+75 °C
Air humidity (no condensation permitted)	<95 % rel.	<95 % rel.
Connection terminals	0.281.5 mm ²	0.281.5 mm ²
Color	~RAL 3000 flame red	~RAL 3000 flame red
Protection category (EN 60529 / IEC 60529)	IP44	IP44
Conforming to:	EN 54-11	EN 54-11
Environment category:	EN 54-11	EN 54-11
Approvals	FDM1101-RG / FDM1101-RP FDM1101-RG (F) / FDM1101-RP (F)	FDM1101A-RG / FDM1101A-RP
• VdS	G209148	G209149
• LPCB	126as/01 / 126as/02 126as/05 / 126as/06	126as/03 / 126as/04
Communication protocol	Collective/SynoLINE600	Conventional/SynoLINE300
System compatibility	Compatible with all fire detection systems with collective/SynoLINE600 signal processing	Compatible with all control panels that support the conventional/SynoLINE300 specification

i

Manual call points FDM1101-Rx, FDM1101A-Rx (recessed mounting)



Manual call points FDM1101-Rx, FDM1101A-Rx with back box FDMH295-x (surface mounting)



When mounting protective cover FDMC295 on manual call points, the depth dimension increases by 7 mm accordingly.

08 C E 2831	FDM1101-RG / FDM1101-RP FDM1101-RG (F) / FDM1101-RP (F)	Siemens Schweiz AG; Theilerstrasse 1a CH-6300 Zug Technical data: see doc. A6V10201150
F	M1101 - Manual callpoint for use in fire detection and fire alarm systems	
		0
	U (CPR): EN 54-11 ; 2014/30/EU (EMC): EN 50130-4 / EN 61000-6-3 ; 20	
	nd conformity can be seen in the Declaration of Performance (DoP) and the able via the Customer Support Center: Tel. +49 89 9221-8000 or https://si	
	DoP No.: DOP190204; DoC No.: CED-FDM1101	
08 C E 2831	FDM1101A-RG / FDM1101A-RP	Siemens Schweiz AG; Theilerstrasse 1a CH-6300 Zug Technical data: see doc. A6V10201152
FDM1101A-R	G, FDM1101A-RP - Manual callpoint for use in fire detection and fire alar	m systems installed in buildings.
305/2011/E	U (CPR): EN 54-11 ; 2014/30/EU (EMC): EN 50130-4 / EN 61000-6-3 ; 20	011/65/EU (RoHS): EN 50581
	nd conformity can be seen in the Declaration of Performance (DoP) and the able via the Customer Support Center: Tel. +49 89 9221-8000 or https://si	
	DoP No.: DOP190205; DoC No.: CED-FDM1101A	

Issued by Siemens Switzerland Ltd Smart Infrastructure Global Headquarters Theilerstrasse 1a CH-6300 Zug Tel. +41 58 724 2424 www.siemens.com/buildingtechnologies

© Siemens Switzerland Ltd, 2008 Technical specifications and availability subject to change without notice.