

Sinteso™ Cerberus™ PRO

# Manual call point

FDM221, FDM223, FDM224



#### Manual call point addressed (FDnet/C-NET)

- Manual call points for addressed Sinteso FS20 and Cerberus PRO FS720 fire detection systems
- Manual call point FDM221 with direct activation: type 'A' according to EN 54-11
- Manual call point FDM223 with indirect activation: type 'B' according to EN 54-11
- Manual call point FDM224 with direct activation: type 'A' according to EN 54-11
- Two-wire installation for all cable types
- Communication via FDnet/C-NET (addressed individually)



#### **Features**

- Integrated line separator: The defective part on the detector line is located by the fire control panel and isolated between two FDnet/C-NET devices.
- Built-in alarm indicator (LED)
- Protected electronics
- Two-color LED for alarm and test

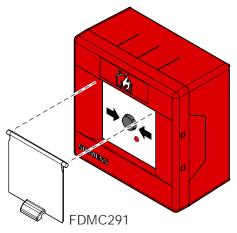
#### **Eco-friendly**

- Environmentally friendly processing
- Reusable materials
- Electronic parts and synthetic materials can be easily separated

#### **Functions**

#### Manual call point FDM221

- Direct alarm activation by pushing in the glass insert
- Manual call point reset by replacing the glass insert
- Protective cover FDMC291 (accessory) protects the manual call point against the glass being broken and the alarm activated accidentally.
- Fields of application:
  - For the immediate manual activation of an alarm
  - For use indoors
  - For surface-mounted and recess-mounted cable entries in easily accessible locations

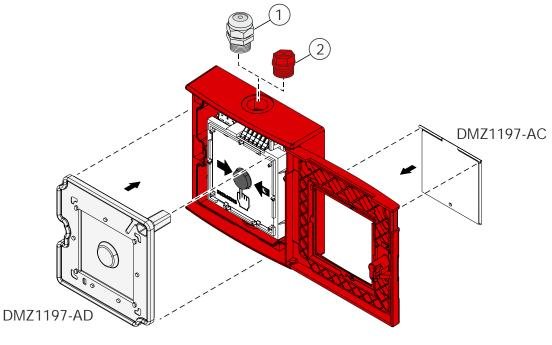


### Manual call point FDM223

- Indirect alarm activation by pushing in the glass insert and pressing the alarm button
- Open the door of the detector with the key to replace the glass insert. Reset the alarm button before closing the door.
- Protective cover DMZ1197-AC (accessory) protects the manual call point against the glass being broken and the alarm activated accidentally.
- Seal DMZ1197-AD (accessories) protects the manual call point in wet areas.
- Fields of application:
  - For the immediate manual activation of an alarm
  - For indoor and outdoor application, also suitable for humid, wet, and dusty environments
  - For surface-mounted and recess-mounted cable entries in easily accessible locations

#### Manual call point FDM224

- Direct alarm activation by pushing in the glass insert
- Open the door of the detector with the key to replace the glass insert. The alarm button is reset when the door is closed.
- Fields of application:
  - For the immediate manual activation of an alarm
  - For indoor and outdoor application, also suitable for humid, wet, and dusty environments
  - For surface-mounted and recess-mounted cable entries in easily accessible locations



1 Metal cable gland (accessories)

2 Cable gripper

### Type Overview

### Manual call point FDM221

Туре	Designation	Order number	Weight [kg]
FDMH291-R	Red housing with key	A5Q00002217	0.099
FDMH291-Y	Yellow housing with key	A5Q00004979	0.099
FDMH291-B	Blue housing with key	A5Q00004980	0.099
FDMH291-G	Green housing with key	A5Q00004981	0.099
FDME221	Switching unit	A5Q00002451	0.061

## Accessories for manual call point FDM221

Туре	Designation	Order number	Weight [kg]
FDMC291	Protective cover	A5Q00001644	0.006

### Spare parts for manual call point FDM221

Туре	Designation	Order number	Weight [kg]
FDMG291	Glass insert	A5Q00002122	0.005
FDMK291	Key	A5Q00001643	0.035

### Manual call points FDM223, complete

Туре	Designation	Order number	Weight [kg]
FDM223	Red housing, glass, key, switching unit, 2 cable grippers (2-hole), 2 standard signs with building and fire brigade/fire detector, red	A5Q00008098	0.296

### Manual call point FDM223/FDM224

Туре	Designation	Order number	Weight [kg]
FDMH293-R	Red housing with glass and key	A5Q00004023	0.252
FDMH297-R	Red housing with glass and key	S54311-B7-A1	0.250
FDMH293-Y	Yellow housing with glass and key	A5Q00004908	0.252
FDMH293-B	Blue housing with glass and key	A5Q00004909	0.252
FDMH293-G	Green housing with glass and key	A5Q00004911	0.252
FDMH293-O	Orange housing with glass and key	S54311-F2-A1	0.252
FDME223	Switching unit for FDM223	A5Q00003087	0.071
FDME224	Switching unit for FDM224	A5Q00009392	0.067

# Accessories for manual call point FDM223/FDM224

Туре	Designation	Order number	Weight [kg]
DMZ1197-AC	Protective cover	BPZ:5223550001	0.012
DMZ1197-AD	Sealing for wet areas	BPZ:5470680001	0.022

## Spare parts for manual call point FDM223/FDM224

Туре	Designation	Order number	Weight [kg]
DMZ1196-AC	Neutral glass insert	BPZ:4942050001	0.011
DMZ1195	Spare key	BPZ:4851910001	0.001

Document ID	Name
008164	Equipment overview Sinteso™ Detector system FD20
008331	List of compatibility (for 'Sinteso™' product line)
A6V10229261	List of compatibility (for 'Cerberus™ PRO' product line)
007002	Technical manual Manual call points FDM223, FDM224, FDM223H, FDM224H
009757	Technical manual Manual call points FDM221, FDM225, FDM226
007905	Installation Housing for manual call point FDMH293-x, FDMH297-R, Switching unit FDME223, FDME224
007904	Installation Housing FDMH291, Call point unit FDME221, MTE320C, DMA1101, DMA1131, DMA1151

Related documents such as environmental declarations, CE declarations, etc., can be downloaded at the following Internet address:

http://siemens.com/bt/download

#### Notes

#### Mounting

#### Mounting options

- Recess-mounted cable entry:
  - For recess-mounted cable entry, break open the openings in the back box.
- Surface-mounted cable entry:
  - FDM221: Drill a hole in the top or bottom of the detector housing (where marked).
     Use max. cable glands M20.
  - FDM223/224: Use the opening at the top or bottom for cable glands or cable grippers M20.
- The switching unit can be used immediately after the feed line has been connected; this is an advantage when using the line tester FDUL221 to test lines.

#### Disposal



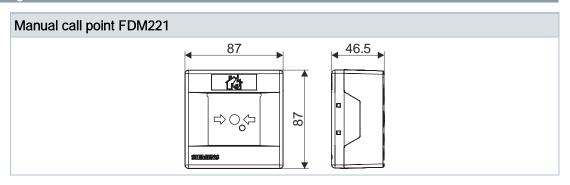
The device is considered an electronic device for disposal in accordance with the European Guidelines and may not be disposed of as domestic garbage.

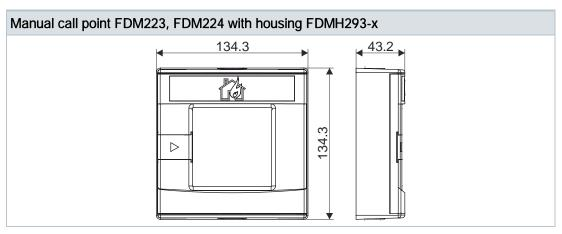
- Dispose of the device through channels provided for this purpose.
- Comply with all local and currently applicable laws and regulations.

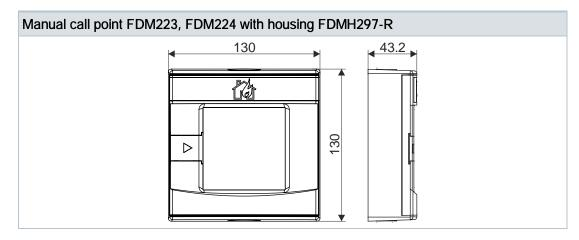
## Technical data

	FDM221	FDM2	23/FDM224
Operating voltage	DC 1233 V	DC 1233 V	
Operating current (quiescent)	200 μΑ	2	00 μΑ
Ext. alarm indicator (AI)	-	N	1ax. 2
Operating temperature	-25+70 °C	-25.	+70 °C
Storage temperature	-30+75 °C	-30.	+75 °C
Air humidity (no moisture condensation)	≤95 % rel.	≤9	5 % rel.
Communication protocol	FDnet/C-NET	FDnet/C-NET	
Cable cross section	0.281.5 mm <sup>2</sup>	0.28.	1.5 mm²
Color	~RAL 3000 flame red	~RAL 50 ~RAL 102	000 flame red 05 signal blue 3 traffic yellow 24 traffic green
Protection category (IEC 60529)  • With seal DMZ1197-AD	IP44	IP41 IP64	
Standards	EN 54-11, EN 54-17	EN 54-1	1, EN 54-17
Approvals  VdS  LPCB  DNV GL (Marine)	FDM221: G203059 531k/07 MEDB00003UM	FDM223: G204002 531k/08	FDM224: G206123 531k/10 MEDB00003UM
System compatibility  FDnet C-NET	FS20, AlgoRex, SIGMASYS FS720		Rex, SIGMASYS S720

## Dimensional drawings









#### **FDM221**

Siemens Schweiz AG; Theilerstrasse 1a CH-6300 Zug Technical data: see doc. 009757

FDM221 - Manual callpoint incl. short-circuit isolator for use in fire detection and fire alarm systems installed in buildings.

305/2011/EU (CPR): EN 54-11 / EN 54-17 ; 2014/30/EU (EMC): EN 50130-4 / EN 61000-6-3 ; 2011/65/EU (RoHS): EN 50581

The declared performance and conformity can be seen in the Declaration of Performance (DoP) and the EU Declaration of Conformity (DoC), which is obtainable via the Customer Support Center: Tel. +49 89 9221-8000 or http://siemens.com/bt/download

DoP No.: 0786-CPR-20368; DoC No.: CED-FDM221

0786

**FDM223** 

Siemens Schweiz AG; Theilerstrasse 1a CH-6300 Zug
Technical data: see doc. **007002** 

FDM223 - Manual callpoint incl. short-circuit isolator for use in fire detection and fire alarm systems installed in buildings.

305/2011/EU (CPR): EN 54-11 / EN 54-17 ; 2014/30/EU (EMC): EN 50130-4 / EN 61000-6-3 ; 2011/65/EU (RoHS): EN 50581

The declared performance and conformity can be seen in the Declaration of Performance (DoP) and the EU Declaration of Conformity (DoC), which is obtainable via the Customer Support Center: Tel. +49 89 9221-8000 or http://siemens.com/bt/download

DoP No.: 0786-CPR-20443; DoC No.: CED-FDM223

**-** 0786

**FDM224** 

Siemens Schweiz AG; Theilerstrasse 1a CH-6300 Zug Technical data: see doc. **007002** 

FDM224 - Manual callpoint incl. short-circuit isolator for use in fire detection and fire alarm systems installed in buildings.

305/2011/EU (CPR): EN 54-11 / EN 54-17 ; 2014/30/EU (EMC): EN 50130-4 / EN 61000-6-3 ; 2011/65/EU (RoHS): EN 50581

The declared performance and conformity can be seen in the Declaration of Performance (DoP) and the EU Declaration of Conformity (DoC), which is obtainable via the Customer Support Center: Tel. +49 89 9221-8000 or http://siemens.com/bt/download

DoP No.: 0786-CPR-20369; DoC No.: CED-FDM224

Issued by Siemens Switzerland Ltd **Building Technologies Division** International Headquarters Theilerstrasse 1a CH-6300 Zug Tel. +41 58 724 2424 www.siemens.com/buildingtechnologies

© Siemens Switzerland Ltd, 2007 Technical specifications and availability subject to change without notice.

Document ID 007001\_u\_en\_--2018-06-15 Edition